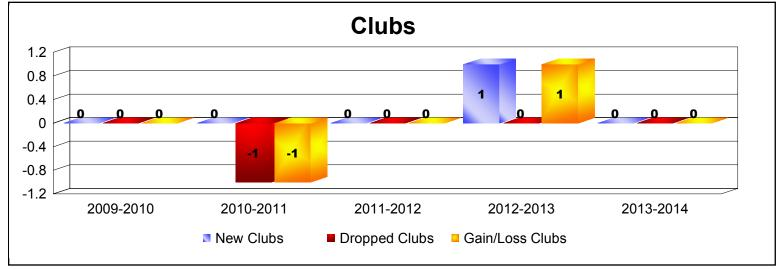
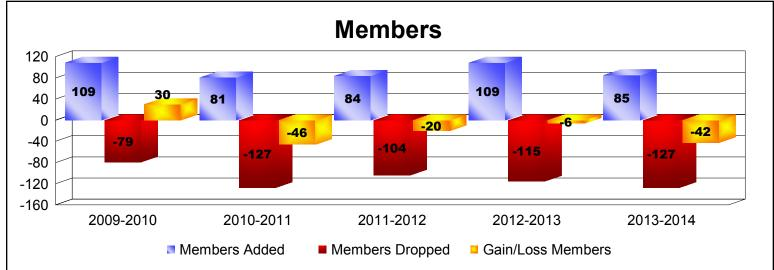
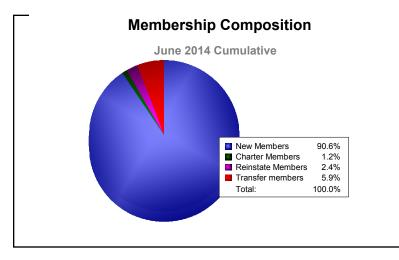
District 107 H

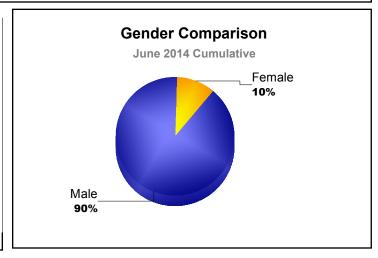
As of June 2014 Cumulative

Year	New Clubs	Dropped Clubs	Gain/ Loss Clubs	New Members	Charter Members	Reinstate Members	Transfer Members	Total Member Added	Total Members Dropped	Gain/ Loss Members
2009-2010	0	0	0	105	0	0	4	109	-79	30
2010-2011	0	-1	-1	76	0	2	3	81	-127	-46
2011-2012	0	0	0	78	0	0	6	84	-104	-20
2012-2013	1	0	1	76	26	0	7	109	-115	-6
2013-2014	0	0	0	77	1	2	5	85	-127	-42
Average	0	0	0	82	5	1	5	94	-110	-17









MBR0065 Page 1 of 1 9/2/2014 12:29:35PM